

TECHNICAL SPECIFICATION

Rotary switches LW26-H series



Description:

The rotary switches LW26 series are produced for switching on/off electrical circuits with commutated current from 20 to 160A. They are designed on the bases of the rotor-eccentric switching on which is realized through turning of the handle to 60 or 90 degrees. The normal operation is used for commutation of two, three or four conductor systems. There are special rotary switches that switch on under given connection schemes and are used to control motors, electric welding machines and other consumers.

Technical data:

• Power supply voltage: 230/400V, 50Hz

• Number of levels: 3

• Number of positions: 7

• Insulation voltage: 690V

• Impulse voltage withstand: 6000V

• Mechanical wear resistance: 3x105 commutation cycles

• Operating temperature: -10°C - +50°C

• Humidity: 35-85%RH

• Commutation capacity: 32-63A

• Resistant to UV rays plastic

• Cable connection: screw joining

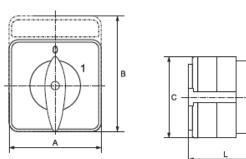
Maximum section of the power supply conductors: 16.0mm2

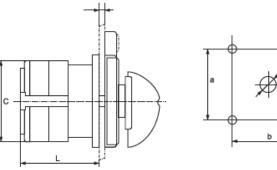


Mounting:

- directly to the control panel
- thickness of the surface to which it is mounted: max 5mm

Dimensions:

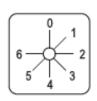




Туре	Front panel	Overall dimensions (mm)				Mounting dimensions (mm)				
		conductor (mm²)	Α	В	С	L	а	b	d1	d2
LW26-32	M2 panel	1x6.0	64	64	58	29.2+12.8n	48	48	Ø10	Ø4.5
LW26-63	M2 panel	1x16	64	64	66	29.2+21.5n	48	48	Ø10	Ø4.5

^{*}n – number of modules

Variants:



	0	1	2	3	4	5	6
1 2		×					
3 4			×				
5 - 0 0 - 6				×			
7 — 6 6 8					×		
9 10						×	
11 0 0 12							X

Туре	Scheme	In (A)	Levels	Packing / Box (pcs)	Catalogue number
LW26-32H 5881/3	H5881/3 – 85	32	3	1 / 64	492324
LW26-63H 5881/3		63	3	1 / 48	492634



For welding transformer windings		
switching over		

Standards:

EN 60947-1

EN 60947-3-1

